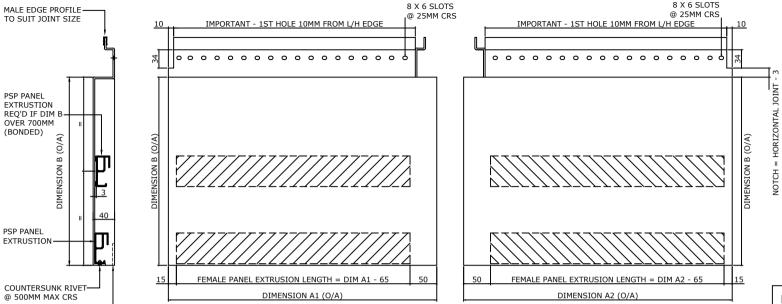
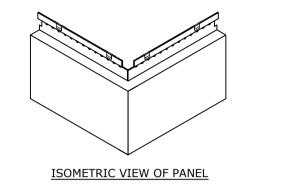
PSP MATRIX SF EXT CORNER RAINSCREEN PANEL SPECIFICATION SHEET/ORDER FORM





SHEET NO. OF

PANEL OUTER SKIN:						
MATERIAL:	ALUMINIUM					
GAUGE:						
COLOUR:						

HORIZONTAL	VERTICAL	
JOINT SIZE:	JOINT SIZE:	

GUIDE TO INTERMEDIATE EXTRUSION REQUIREMENT PANEL LENGTH UP TO PANEL LENGTH 701MM-3920MM PANEL HEIGHT NOT REQUIRED NOT REQUIRED UP TO 700MM PANEL HEIGHT NOT REQUIRED REQUIRED 701MM-1400MM NOTES BASED ON 20MM JOINTS, MAXIMUM MATRIX SF PANEL SIZES ARE 3920MM (A) x 1400MM (B). THIS IS DUE TO MAXIMUM FLAT SHEET SIZE OF 4000MM x 1500MM. PANEL SIZES GIVEN ARE FACE SIZES NOT MODULE SIZES. FEMALE PANEL EXTRUSION LENGTH = DIM A1 - 65

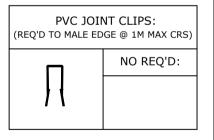
DIMENSION A1 (A/0)

PLAN SECTION THROUGH PANEL

OPTIONAL 4MM NOTCH-

SECTION

PANEL REF:	PANEL FACE LENGTH (A1):	PANEL FACE LENGTH (A2):	PANEL FACE HEIGHT (B):	INTERMEDIA TE EXTRUSION REQ'D (A1):	INTERMEDIA TE EXTRUSION REQ'D (A2):	ANGLE (X):	NO. REQ'D :	





All Saints Industrial Estate Shildon County Durham DL4 2RD

Tel:- 00 44 (0) 1388 770490 Fax:- 00 44 (0) 1388 778068 Email:- design@pspuk.com

www.pspuk.com